WELCOME to Year 3



September 2017





Whitehouse Primary School & Nursery Unit Safe Guarding and Pastoral Care Team 2017-18 If you are concerned about a child please do not hesitate to contact a member of our safeguarding team.

Designated Teacher for Child Protection & E Safety Officer Deputy Designated Teacher for Child Protection - Primary Deputy Designated Teacher for Child Protection - Nursery



Mrs R Watson Year 7 Room 14

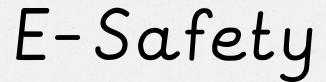


Mrs H Clifford Year 1 Room 2



Mrs C Spratt Nursery Dept

Child Protection is Everyone's Responsibility!





www.kidsmart.org.uk

- S = Keep personal information safe.
- o M = Never agree to meet up with someone you meet online.
- A = Never accept messages from people you do not know.
- R = Ensure that information you find online is reliable.
- T= Tell a trusted adult if you are worried or uncomfortable.



- Pencil 30p
- Ruler 50p
- Pritt Stick £1
- Other Glue 50p
- Colouring Pencils 60p
- Rubber 50p
- Homework Folders 30p
- Whiteboard Markers 80p



Life in Y3!!!

We will be working on:



- Listening skills following instructions
- o Independence/ responsibility
- o Organisational skills
- Staying on task

Homework

Day	Homework	Day to be completed and handed in by.
Monday	Spellings Number bonds Reading	Friday
Tuesday	Literacy Homework	Wednesday
Wednesday	Maths Homework	Thursday
Thursday	Revision Dictation book will be sent home for you to see and sign	Friday
Friday	Sign test book and complete any corrections	Monday

Please bring pouches to school every day. Homework folders, reading books, homework diary, notes and money should come into class in the pouch.

Literacy

- o Phonics
- o Grammar
- Comprehension
 A variety of forms of writing
- o Handwriting
- o Guided reading



Numeracy

- o Number bonds to 20
- o Numbers to 100
 - Addition & subtraction within 100.
- o Tens and ones
- Multiplication of 2,
 10 & 5
- o Problem solving



Literacy Guidance Phonics (Spelling homework)

CVC words-single sound eg. cat





Phonics (Spelling homework)

• Blends and digraphs





Vowel digraphs Eg. ie, y, i_e, igh

sight

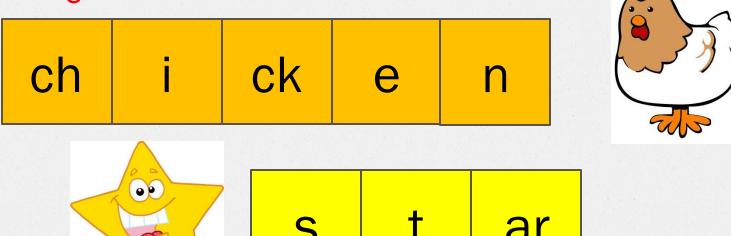




Phoneme Frames

This is another tool used in Year 3 to encourage "chunking". Each box contains a sound.

Digraphs are 2 letters that make a single sound



Touch the word	J m
Get your mouth ready	
Look at the picture	sun
Look for chunks	sh ip
Highlight word families	and the same of th
Hop over the word	1
Back up and Reread	

Reading strategies

- Walk through
- · Characters
- Settings
- · Predictions
- Imagination
- · Comprehension



Mental Maths

Quick recall of bonds within 20

Pattern 0+5 1+4 2+3 3+2 4+1 5+0 Children need to know the inverse of the addition sums and be able to recall out of order



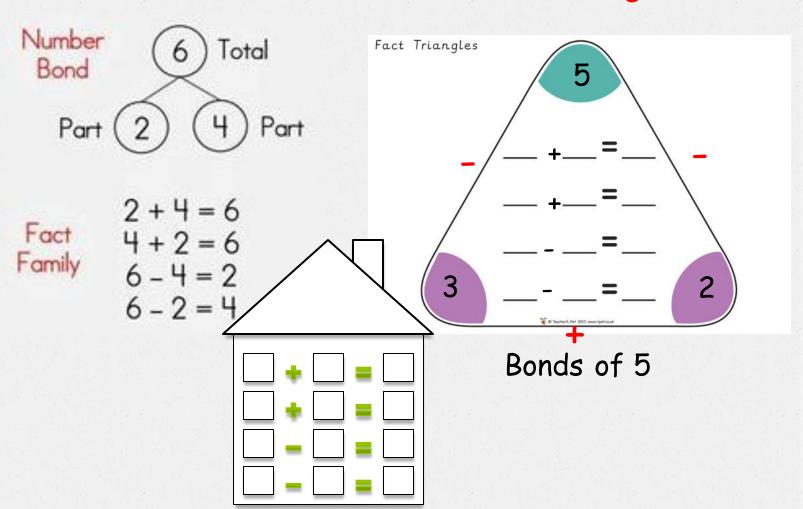
Resources to support this learning

- Numicon
- Digit cards
- Number triangles (Fact families)





Fact Families (number triangles)

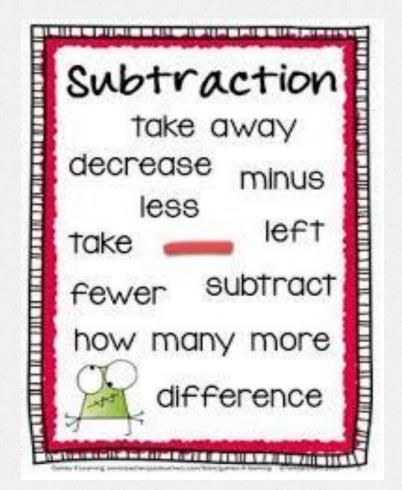






Maths language









Transferring their learning

Tom has 9
stickers on his
chart and Kate
has 3 stickers.
How many do
they have
altogether?

John and
Matthew collect
Pokémon. John
has 5 and
Mathew 9. How
many more does
Matthew have?



Jenny 5 years older than me. I am 13. What age is Jenny?

Thanks for your continued support!

Should you have any issues don't hesitate to contact your child's teacher via their homework diary, note or via an arranged appointment.



